

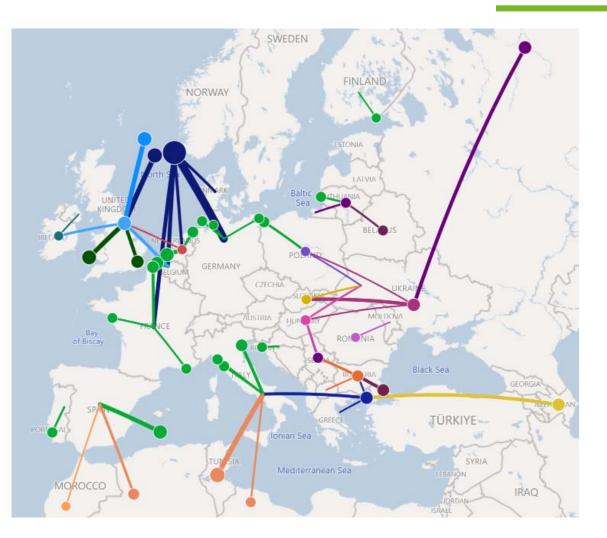


# SoS Update

#### **SEEGAS** meeting, SoS updates

Hendrik Pollex, Director System Operation

### Flow Observations in March 2023



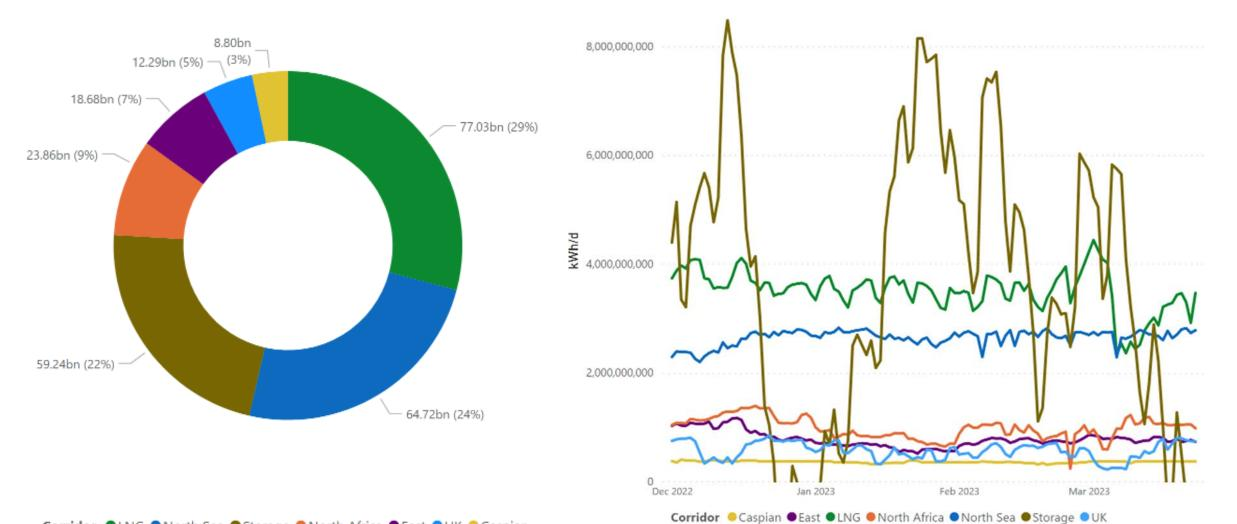
Gas flow patterns March 2023

#### East corridor:

- RU via TurkStream: varying between 21 and 40 Mcm/d
- RU via UA: varying, max 42 Mcm/d
- Norwegian corridor: stable, high
- North African corridor: stable, some fluctuations
- UK corridor: high flows to BE
  - 4-8 March, issue at IP Bacton, no flows
  - no flows to the NL
- LNG corridor: stable, lower flows in March
  - 7 March strikes in France
  - Brunsbuettel in Germany first flows
  - Inkoo in Finland first flows
- Caspian corridor: stable and high flows
- Stable nominations from the EU to UA

#### Flows to the EU in March 2023 and dynamics in 2023





Corridor ●LNG ●North Sea ●Storage ●North Africa ●East ●UK ●Caspian

#### Flows to the EU 1 Jan – 24 March 2022 vs 2023 (in kWh)

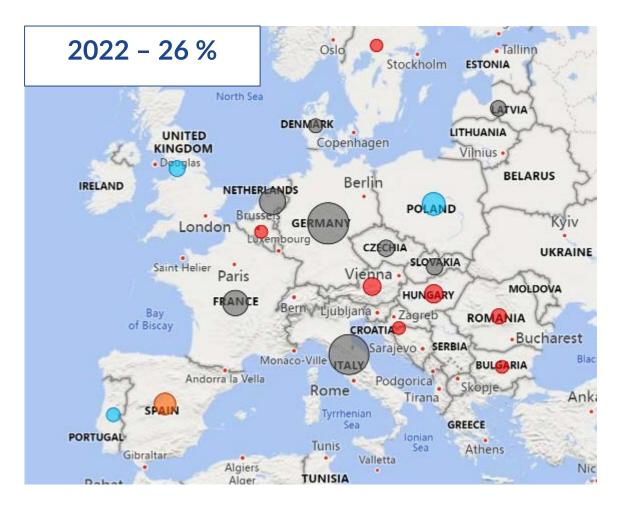




#### EU Gas Storage Filling Levels on 25 March 2023 vs 2022





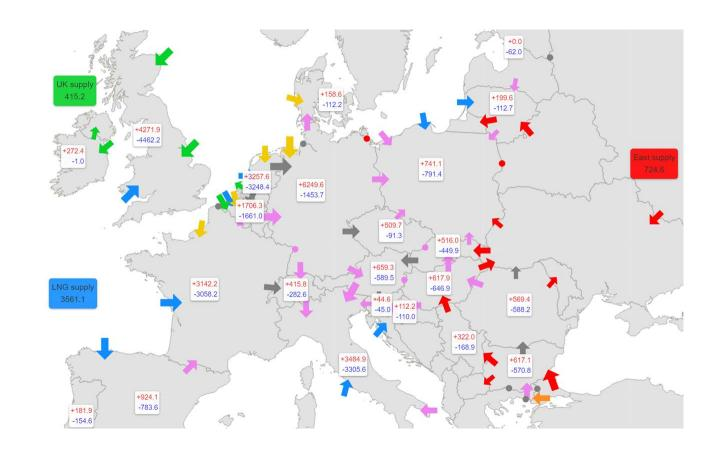


Filling level % • 20% and less • 20-40% • 40-60% • 60-80% • 90%+

## **ReCo** activities



- ReCo calls once per month, starting from April + add-hoc calls if required
- Exchange of information about maintenance works
- ReCo 2.0 developments: next step visualization of hourly data
- Coordination with the EC,
  GCG, ACER (SoS, MCM)





## Scenario 1 Mar23: cold spell, no supply from RU, TAP unavailable + realistic supply Results & Conclusions

- Max flows from Norway to the EU
- Flow patterns will be changed: extra flows to Italy, higher flows to the South-East region
- Max possible utilization of capacities: DE->CZ; DE->CH; AT->HU; HU->RO
  - High usage of capacities: DE->AT; SK->HU
- Increase of withdrawals from UGS will compensate the missing volumes
  - High withdrawals from UGS are needed in RO, SK, HU, IT, AT, CZ
  - High UGS filling level is important as it ensures high withdrawals rates
- Flows from PL/SK/HU via Ukraine to Romania will be needed
- There are different options and flexibility of the gas supply from Norway to the EU and UK
- We would face risks in the longer run linked to decreasing UGS filling levels and withdrawal rates





Hendrik Pollex, Director System Operation

ENTSOG - European Network of Transmission System Operators for Gas

Avenue de Cortenbergh 100, 1000 Bruxelles

www.entsog.eu | info@entsog.eu

(in 🕑 🔍