


ENERGY COMMUNITY INFRASTRUCTURE TRANSPARENCY PLATFORM





Article 18 of adopted Regulation 347/2013 – Information and publicity





According to the Article 18 of adopted Regulation 347/2013 (MC Decision <u>D/2015/09/MC-EnC</u>):

The Energy Community Secretariat shall establish, by six months after the date of adoption of the first Energy Community list, an **infrastructure transparency platform** easily accessible to the general public, including via the internet.

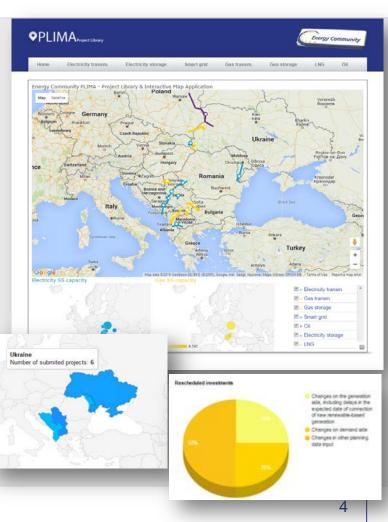
PLIMA – Project Library and Interactive Map Application

Energy Community

PLIMA – Project Library and Interactive Map Application provides up to date information on the geographic location for each of the projects listed as PECI/PMI, as well as other relevant project data, using user friendly and interactive approach, and represents:

- Infrastructure Transparency Platform, and
- Project Monitoring Tool

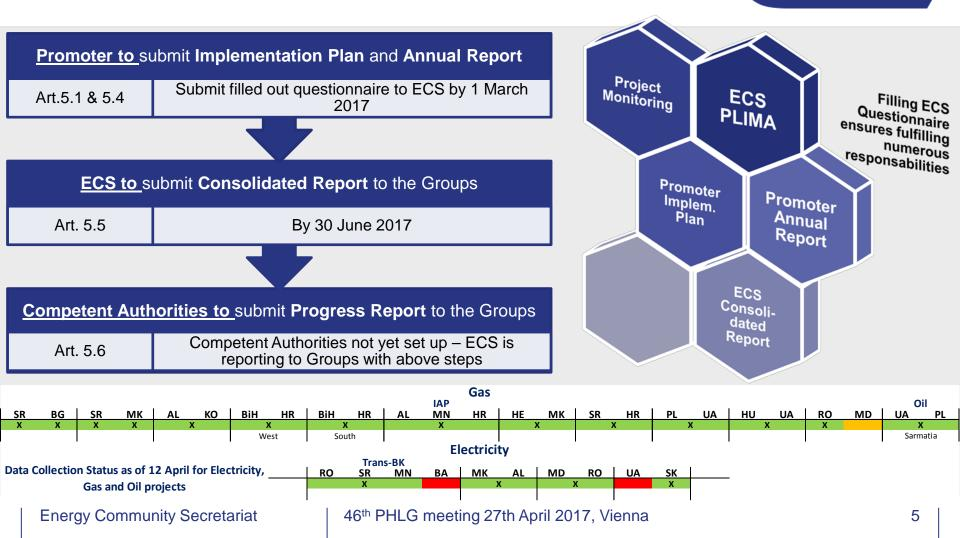
PLIMA is a web based, in house developed, application currently being migrated to the Magnolia-Content Management System, with number of embedded Google map APIs and different Google charts.



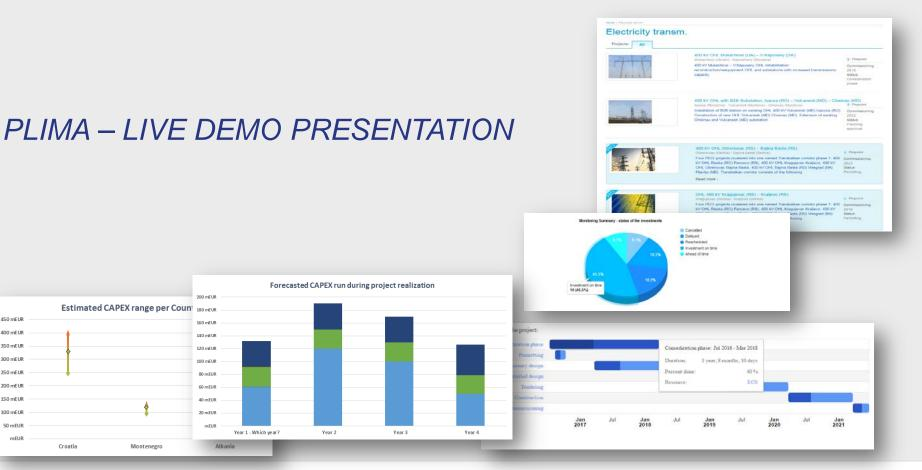
Energy Community Secretariat

Project Reporting & Monitoring- Progress status

Energy Community







Energy Community Secretariat

450 mEUR

400 mEUR

350 mEUR

300 mEUR

250 mEUR

200 mEUR

150 mEUR

100 mEUR

50 mEUR

mEUR



Thank you for your attention!

www.energy-community.org

Energy Community Secretariat

Other existing infrastructure platforms

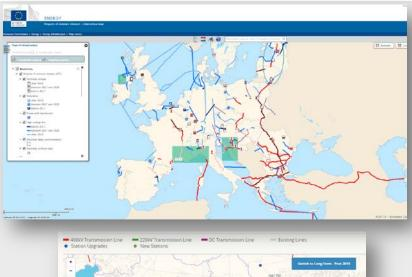


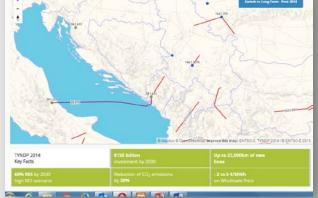
EC PCI platform

http://ec.europa.eu/energy/infrastructure/transparency_platform/mapviewer/main.html

ENTSO/E TYNDP map

http://tyndp.entsoe.eu/map/





Energy Community Secretariat