HOW CAN THE NECP MODELLING WORK BENEFIT FROM THE ODYSSEE-MURE PROJECT?

12th Regional Exchange of Modelling Experts involved in the Development of Integrated National Energy and Climate Plans (NECP) in the WB6

Wolfgang Eichhammer

Fraunhofer Institute for Systems and Innovation Research ISI, Germany and Utrecht University, Netherlands

19 January 2022



ABOUT ODYSSEE

Database on energy efficiency

indicators and energy consumption

by end-use and their underlying

drivers in industry transport and

huildings



ABOUT MURE

Learn more

Database on energy efficiency

policies and measures by country

in industry, transport and buildings



LATEST NEWS

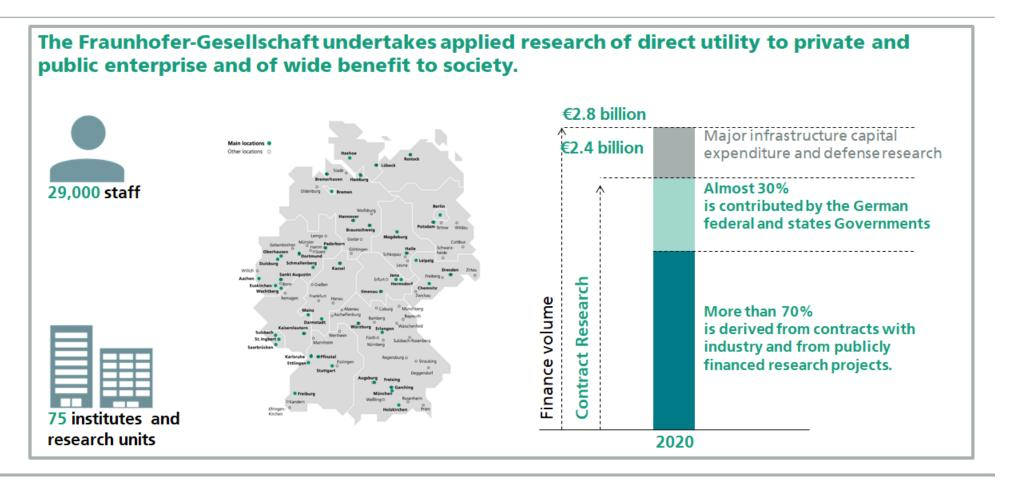
Enerdata)

30 NOVEMBER 2021

On November 30th the Odyssee-Mure

project hosted a live webinar; "Recent energy efficiency trends in the EU" (by L. Sudries and B. Lapillonne

The Fraunhofer-Gesellschaft at a Glance





ISI

© Fraunhofer ISI Seite 2

Overview

- A brief introduction to ODYSSEE-MURE
- How ODYSSEE-MURE supported/was interlinked with modelling approaches
- Outlook to the future of ODYSSEE-MURE (new proposal)

http://www.odyssee-mure.eu/

The European ODYSSEE-MURE project on Energy Efficiency Indicators and Policies

- 31 EU countries represented by energy efficiency agencies
- Decentralised data collection legitimacy of the results
- Exchange on methodologies, interpretation through workshops gathering 60 experts
- Harmonised data collection allowing data going « beyond the energy balance », Rapid updating (- one year), quality check
- Dissemination process (free access to non-profit organisations, sectoral and country profiles, national reports)
- Communication tools Analysis facilities for end users , A single website :

http://www.odyssee-mure.eu/

The ODYSSEE-MURE network : more than 150 experts mainly from energy efficiency agencies, statisticiens and policy analysts

					GREECE	HUNGARY	IRELAND	ITALY	
AUSTRIA	economie	BULGARIA					Seal Strange	ENEL	
AUSTRIAN ENERGY AGENCY		SEDA	Energetski institut Hrvoje Pozar		Centre For Renewable Energy Sources And Saving	Hungarian Energy and Public Utility Regulatory Authority	Sustainable Energy Authority of Ireland	National Agency for New Technologies, Energy and the Environment	
Austrian Energy Agency	Ministry of Economy and Energy	Sustainable Energy Development Agency	Energy Institute Hrvoje Požar		LATVIA	LITHUANIA	LUXEMBOURG	MALTA	
CYPRUS	CZECH REPUBLIC	DENMARK	ESTONIA					THE	
Cyprus University of Technology		Danish Energy Agency	TAL				myenergy Luxembourg	ENERGY & WATER AGENCY	
Technology		• Agency	TECH		Institute of Physical Energetics	Lithuanian Energy Institute	MyEnergy	Energy & Water Agency	
Cyprus University of Technology	ENVIROS	Danish Energy Agency	Tallinn University of Technology	_	NORWAY	POLAND	POLAND	PORTUGAL	
FINLAND	FRANCE	FRANCE	GERMANY	1	Ito	Statistics Poland			
М	ADEME		-		ILC	Statistics Poland	KAPE	adene	
Motiva		Enerdata Intelligence + consulting	Fraunhofer		Institute for Energy Technology	Central Statistical Office of Poland	Polish National Energy Conservation Agency	Energy Agency ADENE	
Motiva	Agency for Ecological Transition	Enerdata	Fraunhofer ISI		ROMANIA	SERBIA	SLOVAKIA	SLOVENIA	
	(ADEME)								
				•	2011111	070014			
	C	Co-ordinato	rs		ROMANIA	SERBIA	SLOVAKIA	SLOVENIA	
					ANRE	INI	SIEA SLOVAK INNOVATION AND ENERGY AGENCY	Jolef Statan Institute, Ljubijana, Sioveria Energy Efficiency Centre	
					Regulatory Authority for Energy	Institute Nikola Tesla Belgrade	Slovak Innovation and Energy Agency	Jozef Stefan Institute	
					SPAIN	SWEDEN	SWEDEN	SWITZERLAND	
						eceee eceee eceee eceee	Swedish Energy Agency	UNIVERSITÉ DE GENÈVE	
					Institute for the Diversification And Saving of Energy (IDAE)	Borg and CO / ECEEE	Swedish Energy Agency	University of Geneva	
					SWITZERLAND	THE NETHERLANDS	THE NETHERLANDS	UNITED KINGDOM	
© Fraunhofer ISI					School of Management and Law	ECN) TNO (measing	NL Agency Advicery of Economic Affairs	RICARDO	aunhofer
					Zurich University of Applied Sciences	Energy research Centre	Ministry of Economic Affairs	Ricardo Energy & Environment	

Users of ODYSSEE-MURE...

- Europe/EC : (DGEN, JRC, EEA, Eurostat, ECEEE, EnR club)
- Others :

© Fraunhofer ISI


- IEA (EEUMD for G20),
- Latin America : UN-CEPAL (project BIEE& ROSE 25 countries), Mexico (AFD-CONUEE),
- Africa (MEDENER 7 Mediterranean countries, UN-Tunisia,
- Asia : India (BEE)

National level (e.g. German Ministry of Economic Affairs BMWi)

ISO 500049: Energy saving calculation at country, region and cities : Energy efficiency index, structural changes of energy intensities and decomposition



How ODYSSEE-MURE was used...



- Reporting for National Energy and Climate Plans NECPs (and previously National Energy Efficiency Action Plans NEEAPs)
- Impact assessments (e.g. Energy Efficiency Directive, Energy Performance Directive for Buildings)
- Monitoring of targets (e.g. with the ODYSSEE decomposition tool)
- Monitoring of measures with MURE (e.g. analysis of measures contributing to the 2030 energy efficiency targets, identification of gaps and measures who could close the gaps)
- European Energy Efficiency Scoreboard: comparison of national efforts



ODYSSEE: A Database on Energy Indicators and Analysis Tools



ODYSSEE PROJECT

ABOUT THE ODYSSEE DATABASE

The Odyssee indicators are accessible under different data tools: the full data base, the key indicators facility, as well as five specific data facilities that focus on specific issues and provide some interpretation: market diffusion, decomposition, benchmarking, energy saving and indicator scoreboard. The access to the data base is restricted, whereas all other data tools are in public access.





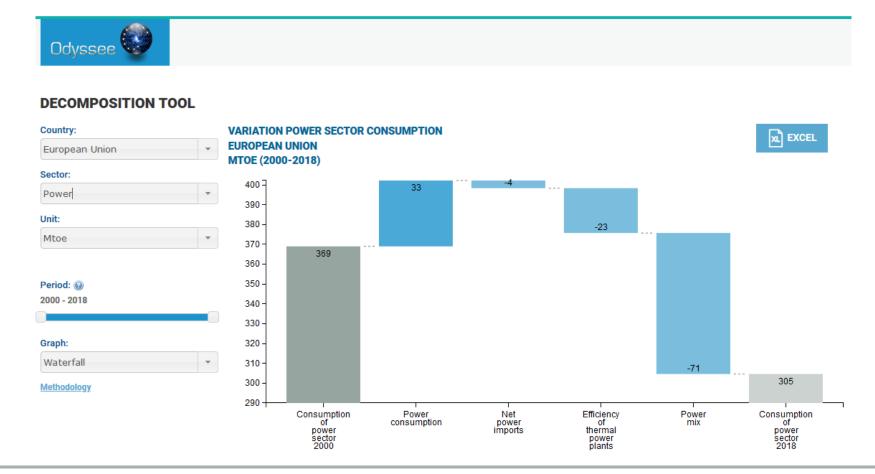


ODYSSEE: A Database on Energy Indicators and Analysis Tools

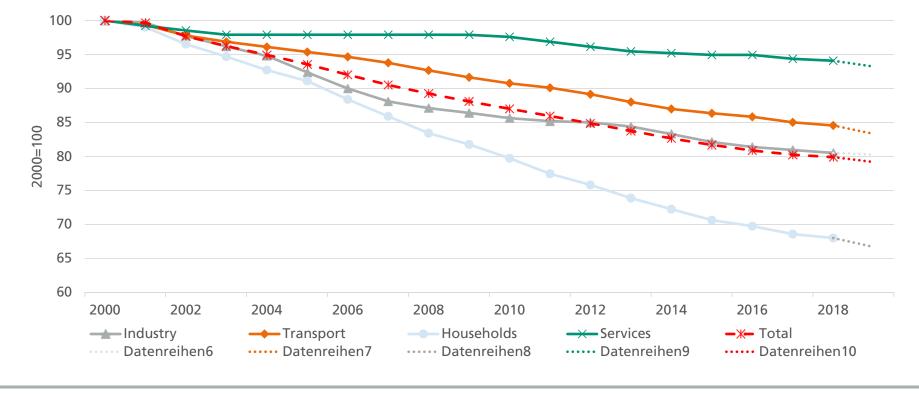
Enerdata	Ody	ssee															PDATE STATU	s data rev	vision	GLOSSARY	HOW TO US	ie opt	ions supp	ort ter	RM OF I
						MACRO					Т	RANSPOR	ŧT		C HOUSEHOLD	DS	SERV	ICES		(02 (02					
Items Countries Yea		ems: 1													>	× Count	ies: 28				×	Years:	9		×
	×	🕒 Q Unit co	nsumption p	er dwelling for	space h	leating w	ith clima	tic cor	rections							M Q Cz	echia					2018			^
earch 🔍 🗙																X Q De						× 2017			
																X Q Est						2010			
sidential - Indicators																A Q FI					V	2014			•
		Lunit co	ncumption n	er dwelling for	cnaco l	nontingu	ith clim	atic cor	ractions (cutoclo	rchc)														
nergy savings	Ì	La Unit co	nsumption p	er uwennig for	space	ieaung w	nui cim		rections (cutocio	genic)														
Technical		2	ISO cod	le Source Code	Note	Unit	2010 2	011 2	2012 201	3 2014	4 2015	2016	2017	2018											
Observed	٤	Austria	AT	ODYSSEE		toe/dw	1.286 1	.329 1	.338 1.30	50 1.38	7 1.358	1.339	1.315	1.289											
nergy savings rate		Belgiu	n BE	ODYSSEE		toe/dw	1.440 1	.462 1	.325 1.30	58 1.33	5 1.369	1.279	1.320	1.353											
nit consumption		Bulgar	a BG	Calculated		toe/dw	0.485 0	.471 0	0.501 0.50	0.49	0 0.510	0.518	0.512	0.522											
All dwellings		x Croatia	HR	EIHP		toe/dw	1.194 1	.221 1	.176 1.14	48 1.22	0 1.183	1.143	1.117	1.124											
All uses	_	Cyprus	CY	ODYSSEE		toe/dw	0.263 0	.303 0	0.293 0.30	01 0.33	3 0.304	0.324	0.321	0.361											
 Space heating, water 		Czechi	cz	ODYSSEE		toe/dw	1.221 1	.257 1	.242 1.23	20 1.21	7 1.176	1.147	1.137	1.212											
heating		Denma	rk DK	ODYSSEE		toe/dw	1.340 1	.455 1	.334 1.33	38 1.42	5 1.415	1.415	1.407	1.431											
 Space heating 		Estonia	EE	ODYSSEE		toe/dw	0.889 0	.945 0	0.880 0.90	06 0.84	1 0.784	0.850	0.821	0.838											
Per dwelling with		Finland	FI	ODYSSEE		toe/dw	1.352 1	.352 1	.344 1.3	24 1.31	7 1.365	1.289	1.244	1.230											
climatic corrections		France	FR	ODYSSEE		toe/dw	1.053 1	.052 1	.025 0.98	37 0.97	3 0.977	0.972	0.959	0.950											
Useful energy per		🔊 Germa	ny DE	ODYSSEE		toe/dw	1.090 1	.103 1	.088 1.12	1.04	9 1.004	1.065	1.056	1.054											
dwelling Per dwelling scaled 		Greece	GR	ODYSSEE		toe/dw	0.806 0	.763 0	0.725 0.53	73 0.61	2 0.683	0.656	0.632	0.664											
to european climate	_	Hunga	у НО	ODYSSEE		toe/dw	1.198 1	.272 1	.278 1.2	71 1.26	5 1.255	1.263	1.274	1.247											
Useful energy per		Ireland	IE	ODYSSEE		toe/dw	1.106 1	.079 0	0.963 0.96	58 0.93	4 0.928	0.951	0.942	0.993											
dwelling and degree		Italy	п	ODYSSEE		toe/dw	0.963 0	.934 0	0.957 0.96	56 0.94	0 0.964	0.976	0.931	0.944											
day		Latvia	LV	ODYSSEE		toe/dw	1.060 1	.167 1	.138 1.09	1.07	6 1.004	0.984	1.015	1.073											
• Per m2 with climatic		C Lithua	iia LT	LITSO		toe/dw	0.788 0	.851 0	0.793 0.79	0.75	8 0.772	0.753	0.751	0.778											
corrections		Luxem	bourg LU	STATEC		toe/dw	2.031 2	.324 2	2.012 1.8	33 2.13	0 2.104	2.033	2.083	2.007											
 Useful energy per 		Malta	MT	ODYSSEE		toe/dw	0.087 0	.073 0	0.060 0.09	97 0.09	2 0.068	0.091	0.083	0.094											
m2	\sim	Nether	lands NL	CBS		toe/dw	1.187 1	.096 1	.065 1.08	30 0.97	0.939	0.944	0.950	0.959											
		Poland	PL	SP		toe/dw	1.060 1	.122 1	.094 1.08	38 1.11	8 1.057	1.066	1.064	1.084											
abt click to coloct all it	-	Portug	al PT	ODYSSEE		toe/dw	0.147 0	.161 0	0.132 0.13	33 0.15	0 0.157	0.143	0.162	0.137											
ght click to select all items of vel.	d	Roman	ia RO	ODYSSEE		toe/dw	0.558 0	.541 0	0.546 0.53	75 0.59	5 0.600	0.580	0.582	0.630											
VC1.		Slovak	a sk	SOSR		toe/dw	0.871 0	837 0	764 0.8	12 0.83	8 0.765	0.757	0 777	0.820											*



ODYSSEE: A Database on Energy Indicators and <u>Analysis Tools</u> (Example: Decomposition Analysis for the Power Sector)



ODYSSEE: A Database on Energy Indicators and <u>Analysis Tools</u> (Example: ODEX – Dow Jones of Energy Efficiency)



© Fraunhofer ISI

The ODEX calculates energy efficiency indicators at detailed level and agregates them into a singly indicator



MURE: A Database on Energy Efficiency Policies and Analysis Tools

atabase Radar graph Summary Table	more detail			149 measures four	ıd		Export	^				
Search 🔁 :	Country ^	Sector 💠 Title										
	Austria	Household Residential bui	lding subsidy									
Enter text to search in measures	Austria	Household National renova	ation campaign / r	enovation voucher								
Sector :	Austria	Household Energy audits (advice) for househ	olds								
Household × •	Austria	Household Smart Metering	g and Informative E	Billing								
Household	Belgium	Household Brussels - Ener	gy grant for house	holds								
ountries :	Belgium											
Select	Belgium	Measure Code :	HOU-DE0640									
Select	Belgium	ł										
easure type :	Bulgaria	Country :	Germany									
Financial ×	Bulgaria	ł										
	Bulgaria	Title :		Upgrading the CO2 Building Renovation Programme (Weiterentwicklung, Verstetigung und Aufstockung des CO 2 -								
argeted end-use :	Bulgaria	ł	Gebäudesanierungsprogramms bis 2018 - inkl. Einführung des Förderstandards Effizienzhaus Plus)									
Select	Bulgaria	ł										
	Bulgaria	Short description :		This measure includes financial subsidies for renovational works that make buildings more energy efficient. The programme air saving energy, especially in non-residential buildings as those make 30% of all buildings in Germany. The utilization of 300 millic for the grants-funding with subsequent coverage option for the interest subsidy is planned.								
Search	Croatia	ł										
	Croatia		for the gran	ts-tunding with subse	quent coverage option f	or the interest subsidy is planned.						
Clear All	Croatia											
	Cyprus	Reference :	National Ac	National Action Plan Energy Efficiency (2014) (Nationaler Aktionsplan Energieeffizienz) http://www.bmwi.de/BMWi/Redaktior								
Less options	Cyprus	interence .	/PDF/M-O/nationaler-aktionsplan-energieeffizienz-nape,property=pdf,bereich=bmwi2012,sprache=de,rwb=true.pdf									
easure Characterisation	Cyprus											
easure Characterisation	Cyprus											
	Czech Republic	L Status	Issuing date	Starting date	Ending date	Semi quantitative Impact ()	NECP ()	Article				

© Fraunhofer ISI

View Detailed Measure Description

......

MURE: A Database on Energy Indicators and <u>Analysis Tools</u> (Example: The European Energy Efficiency Scoreboard)

EUROPEAN	ENERG	BY EFFICIENCY SCOREBOARD
View:		
Overview		The objective of the ODYSSEE-MURE scoreboard on energy efficiency indicators and policies is to score EU countries on different energy efficiency criteria:
Sector:		the energy efficiency level,
Overall	-	 the energy efficiency progress,
Score:		the energy efficiency policies,
Combined	Ŧ	a combination of all these criteria.
		The scoreboard can be viewed by selecting a criterion which ranks the country according to their score ("Overview"). The score by country for each criterion can be displayed by selecting "View by country".
METHODOLOGY		For each criterion each country is scored with a score between 0 and 1 on the basis of indicators and policies (see methodology).
SUMMARY		OVERALL: OVERALL ENERGY EFFICIENCY SCORE

The overall energy efficiency score is obtained as an average of the three scores obtained for "energy efficiency level", "energy efficiency progress" and "energy efficiency policies" (i.e. one third weighting).

Switzerland	0.86
Ireland	0.74
Romania	0.70
UK	0.63
Latvia	0.60
Slovakia	0.55



Examples of how the ODYSSEE-MURE project has supported modelling approaches

- ODYSSEE (indicators): Detailed analysis of structural changes (industry, electricity uses, ...)
- ODYSSEE (indicators): Analysis of societal trends (comfort effects, gauging rebound effects, more recently Shared Economy...)
- ODYSSEE (indicators): Feeding models with detailed indicators
- ODYSSEE (indicators): projections of decomposition analyses
- ODYSSEE: trigger data collection/surveys
- MURE (Policies): Assessing existing and planned measures for modelling. Adding surveys/interviews for reality check
- MURE (Policies): Deriving gap filling measures
- MURE (Policies): Energy Efficiency Policy Assessment Tool
- MURE: Trigger quantitative policy evaluation



Energy Saving Potential Study (DG ENER)

Tasks: Establish gap to 2020 and estimate energy efficiency potentials for 2030

Application of three methods:

- Bottom-up policy analysis + interviews ("reality check of measures") (2020)
- Decomposition analyses + projections (2020 gap)
- 3. Modelling of energy saving potentials with energy system models (2020/2030)

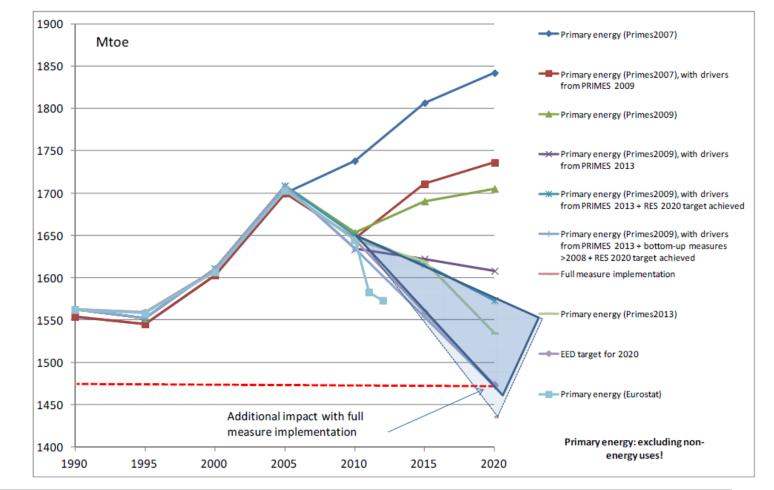




Analysis Part 1: Bottom-up policy analysis

Sources for measures impacts:

- MURE Database
- National Energy Efficiency Action Plans NEEAP
- Art. 7 notifications



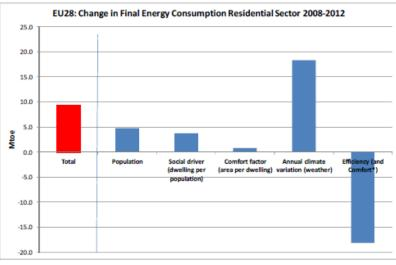


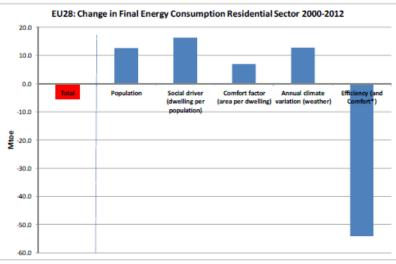
Analysis Part 2: Decomposition analysis

Approach based on ODYSSEE indicators:

- Decomposition of transformation sector on 2 levels
- Decomposition of each sector for each country into different factors
- Projections of each factor to 2020 at detailed level





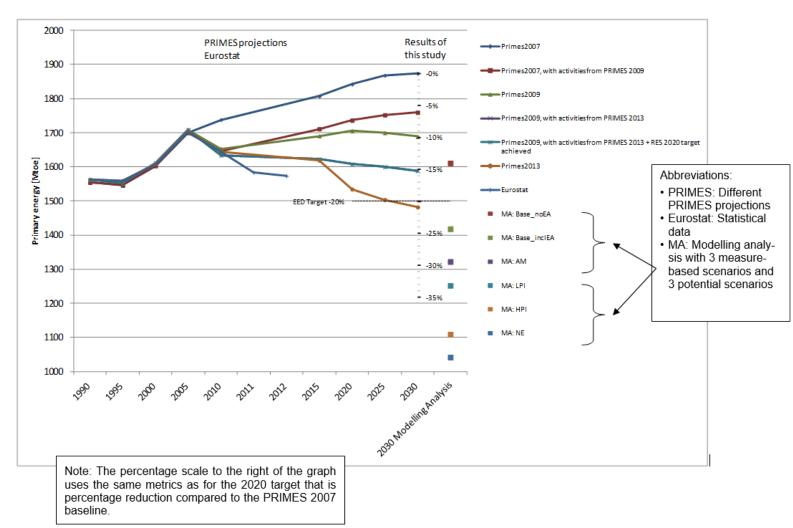


Note: The sector is broken down to the applications space heating, sanitary water heating, cooking and electric appliances/lighting. Some comfort factors in the trend towards more smaller electric appliances per dwelling could not be separated from efficiency effects for data reasons.



Analysis Part 3: Modelling analysis

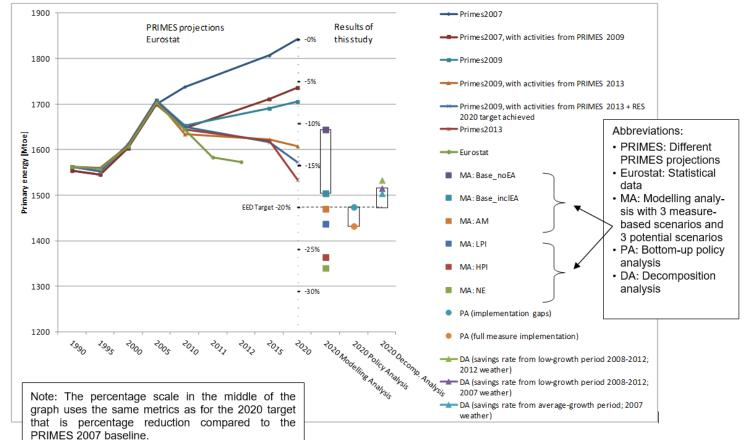
- Use of sectoral models
- Full parametrization of existing measures
- Technology-based assessment of energy efficiency potentials
- Inclusion of behavioural potentials





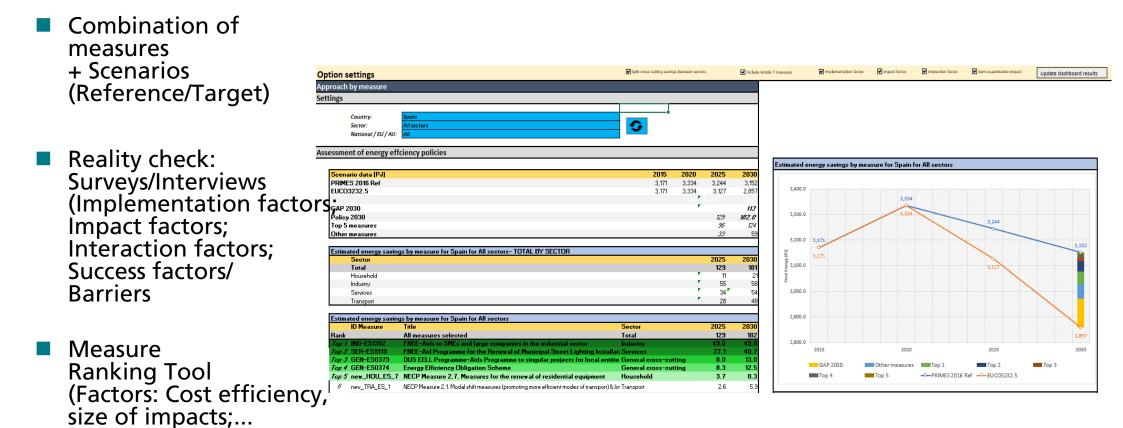
Summary results primary energy (2020)

- Comparison with statistics
- Comparison with PRIMES projections (including decomposition of different PRIMES projections to separate policy impacts and impacts of economic crisis 2008/2009





Energy Efficiency Policy Assessment Tool (DG ENER)





New ODYSSEE-MURE proposal 2022

- Submitted 12 January 2022 to te Clean Energy Transition (CET) LIFE programme
- 27 EU Member States + Switzerland + UK + Norway
- Inclusion of 9 Energy Community Countries (as subcontractors)
- Update/introduction of ODYSSEE-MURE databases (based on harmonized and shared approach)
- Analysis features
 - Web-based Energy Efficiency Policy Assessment Tool
 - Policy Radar (possible forthcoming measures based on web-scraping and Artificial Intelligence methods)
- Large number of training and dissemination activities, incl. in cooperation with Energy Community. Buddy system for Energy Community countries
- 30 support letters from ministries/energy efficiency authorities (including 8 from Energy Community Secretariat and countries)



Summary: How the ODYSSEE-MURE approach supports country analysis

- Inspire systematic and harmonized collection of data and information on energy efficiency trends and policies
- Inform NECPs, Nationally Determined Contributions NDCs or similar national strategies
- Help to establish monitoring tools for target achievement
- Help to understand why targets are achieved/not achieved
- Support impact assessments and conception of new policies
- Serve for comparisons in terms of indicators and policies (e.g. MURE policy mapper and successful policy facility)
- Help to standardize the determination of energy savings



Thank you for the attention

Wolfgang EICHHAMMER

Head Competence Centre Energy Policy and Energy Markets Fraunhofer Institute for Systems and Innovation Research ISI Breslauer Strasse 48 | 76139 Karlsruhe | Germany

Phone +49 721 6809-158 | Fax +49 721 6809-272 mailto: <u>wolfgang.eichhammer@isi.fraunhofer.de</u> <u>http://www.isi.fraunhofer.de</u> Twitter: @FraunhoferISI

and

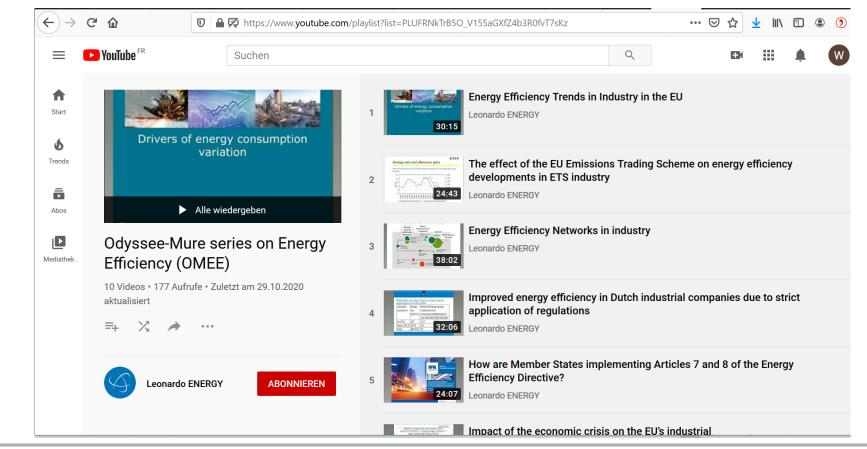
Utrecht University Copernicus Institute of Sustainable Development Princetonlaan 8a 3584 CS UTRECHT The Netherlands Email: <u>w.a.eichhammer@uu.nl</u>

© Fraunhofer ISI

http://www.odyssee-mure.eu/



Dissemination Channels: example YouTube (and: country/sector profiles, policy briefs, scientific articles, seminars, webinars, trainings...)



© Fraunhofer ISI

https://www.youtube.com/playlist?list=PLUFRNkTrB5O_V155aGXfZ4b3R0fvT7sKz

