

# ACER Market Monitoring Report: Gas Wholesale monitoring indicators & findings

Joaquin Garcia, Bart Vereecke, ACER

ECRB GWG – Ljubljana, 22 September 2016



- 1. Introduction to the ACER MMR
  - a) Legal Basis, scope, calendar
  - b) Contents, indicators and methodology
- 2. In Practice
  - a) Data Collection and Data Processing
- 3. Results
  - a) Key Results of the MMR 2015 gas wholesale volume
  - b) Lessons to Learn
- 4. Questions & answers



1 Introduction to the ACER MMR a) Legal Basis, scope, calendar



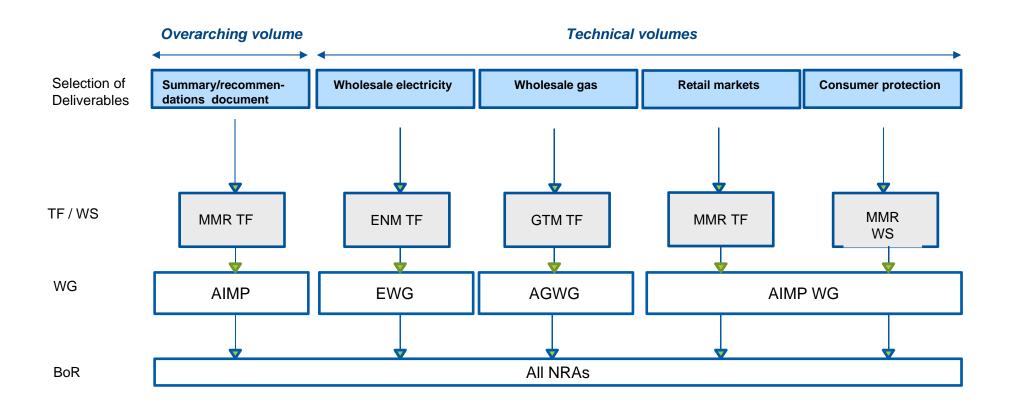
# Article 11 of the ACER regulation tasks the Agency to monitor electricity and gas sectors

#### Monitoring and reporting on the electricity and natural gas sectors

- 1. The Agency, in close cooperation with the Commission, the Member States and the relevant national authorities including the national regulatory authorities and without prejudice to the competences of competition authorities, shall monitor the internal markets in electricity and natural gas, in particular the retail prices of electricity and natural gas, access to the network including access of electricity produced from renewable energy sources, and compliance with the consumer rights laid down in Directive 2009/72/EC and Directive 2009/73/EC.
- 2. The Agency shall make public an annual report on the results of the monitoring provided for in paragraph 1. In that report, it shall identify any barriers to the completion of the internal markets in electricity and natural gas.
- 3. When making public its annual report, the Agency may submit to the European Parliament and to the Commission an opinion on the measures that could be taken to remove the barriers referred to in paragraph 2.



### **Governance of the fifth 2015 Market monitoring Report**





## Scope of monitoring: some principles

- Legally embedded
- Consistency between gas and electricity analyses
- Coherence over time
- No overlap with other EC studies
- Factual basis technical report
- Indicators that endure test of time
- Recommendations to improve market design based on factual analyses



#### Calendar of the 2015 GW volume and NRA interaction

- February: ACER proposes the index of contents and describes the scope of the analyses.
  - » Early March: Feedback from NRAs
- Mid May: ACER shares with NRAs
  - Methodological notes for selected indicators
  - First insights and preliminary results in power point
- Mid June: ACER shares with NRAs first word draft
  - » NRAs provide feedback
- Mid July: ACER shares with NRAs advanced draft
  - » NRAs provide feedback
- Mid July Mid Aug: written procedure for AGWG
- Beginning September: Final version for information on the agenda for the AGWG
- Beginning September: Document to be submitted to BOR for information
- Mid September: Publication

Multiple moments of interaction with NRA to ensure buy-in



1 Introduction to the MMR GW volume b) Contents, indicators, methodology

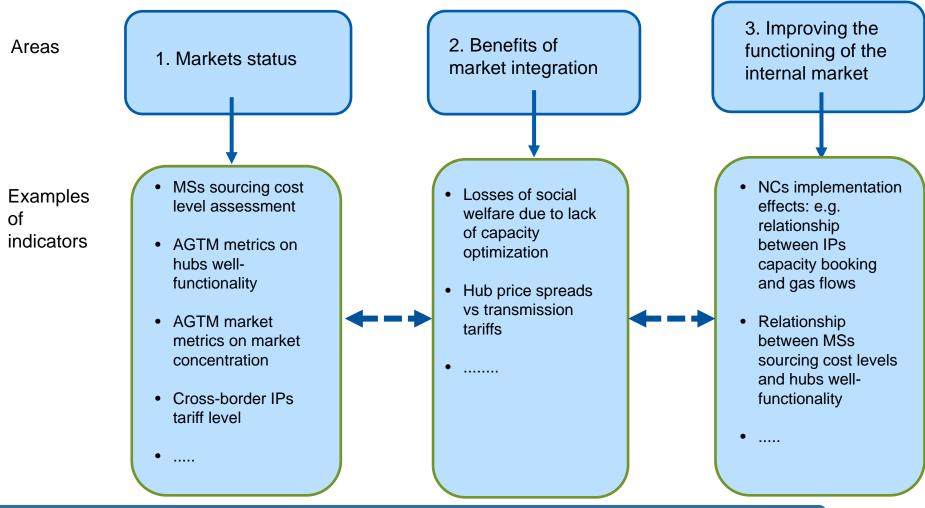


### Table of contents of the MMR 2015 gas wholesale volume

Introduction 1 2 Gas wholesale market developments 2.1 Recent EU policy environment 2.2 Supply developments 2.3 Demand developments MMR 2015 2.4 Price developments expanded into two 2.5 Trends in Ukraine and Russia affecting EU markets **new** key areas: 3 Upstream and infrastructure aspects of wholesale markets 3.1 Diversity in gas import sources 1: ACER Gas Physical flows across borders 3.2 **Target Model** 3.3 Market concentration of upstream gas companies indicators 3.4 Utilisation analysis of underground gas storage 2: Network Codes Status of EU gas hubs functioning 4 market effects 4.1 Gas volumes traded indicators 4.2 Gas target model market participants' needs metrics Comparison of NBP/TTF with market features of US HH 4.3 4.4 Assessment of supplier's sourcing cost **REMIT data** used 4.5 Gas hub price metrics for monitoring purposes for first Impact of network codes on market functioning 5 time 5.1 Degree of NCs implementation and market effects 5.2 Assessment of potential welfare gains



Indicators serve to monitor EU MSs gas markets status, to infer benefits of improved market integration and also to substantiate policy recommendations





#### Gas Wholesale market employed indicators by chapter – full list (1/2)

#### **Developments**

- EU gas supply portfolio by origin
- International gas consumption, production and key trade movements
- Evolution of EU gas import volumes and oil price
- EU gas gross inland consumption
- Evolution of international wholesale gas prices
- Estimated monthly
   Ukrainian gas import prices

## Upstream and Infrastructure aspects of wholesale markets

- Estimated number and diversity of supply sources in terms of the geographical origin of the gas
- EU cross-border gas flows
- Estimated HHI index per EU MS at upstream sourcing companies' level
- Daily storage inventories and storage capacity for gas storage
- NBP and TTF forecasted and actual summer/winter spreads
- Daily storage injections and withdrawals for all EU storage



#### Gas Wholesale market employed indicators by chapter – full list (2/2)

#### State of EU gas hubs functioning

- Traded volumes at EU hubs and CAGR
- Median bid and ask-side volumes in the order book
- Order book horizon in ranges of months
- Bid-offer spread measure of the average delta between the lowest ask price and the highest bid-price expressed as a percentage of the highest bid-price across the day
- Number of executed trades (daily average)
- Market concentration ranges of finalised transactions of products for selected EU hubs
- Oil and gas hubs price evolution in Europe
- EU MSs assessed gas suppliers' sourcing prices
- Levels of DA price convergence between TTF and selected hubs year on year
- Day-ahead price convergence levels in EU hubs compared to transmission tariffs
- Levels of DA price correlation between TTF and selected hubs
- Day-ahead gas prices and price volatility evolution in selected EU hubs
- Price volatility correlation between selected pairs of hubs

## Impact of Network codes on Market Functioning

- Evolution of ratios of booked over technical capacity
- Evolution of ratios of physical flows over technical capacity
- Yearly average used versus booked capacity at selected IPs in the EU
- Marketable and allocated bundled capacity for European cross-border IPs via dedicated auctioning platforms
- Aggregated capacity utilisation of EU IPs flows over bookings
- Benchmark of average gas cross-border transportation tariffs
- Gross welfare losses per average household consumer in gas wholesale markets



2. In Practice a) Data Collection and processing

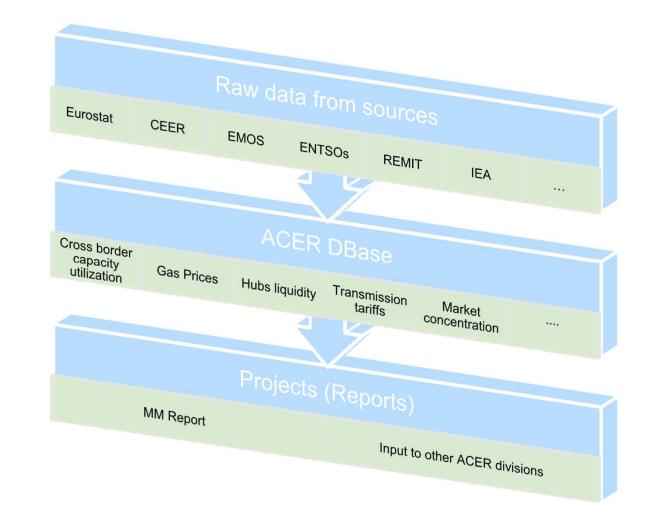


## **Data sources for the monitoring indicators**

Type of source	Source	Indicators	Available through	Format
> Internal	REMIT	Hub well-functionality AGTM metrics: order book volumes, Bid-ask spreads, number of trades, trades concentration	ARIS - REMIT - SQL	XLS
➤ Public	Eurostat Eurostat Comext	<ul><li>Gas demand</li><li>Gas border import prices</li><li>MSs supply portfolio (1)</li></ul>	Website	XLS
	ENTSOG / TSOs PRISMA	<ul> <li>NCs implementation degree</li> <li>Capacity booking and utilization</li> <li>Physical flows</li> <li>Gas IPs tariffs</li> <li>Auctioned capacity</li> </ul>	Website	XLS
	IEA	Cross-border flows	Website	XLS
	BP Statistical report	Supply portfolio (2)	Website	XLS
	GIE	Storage utilization	Website	XLS
	Exchange operators	Hub prices	Website	XLS
> Private	Platts	Hub prices	EMOS (EC)	XLS
	Trayport	Hub traded volumes	Trayport	XLS
	ICIS Heren / Propex	Market intelligence reports – pieces of news	ICIS / Prospex	PDF



## **IT** requirements for Market Monitoring





#### IT requirements for Market Monitoring: data processing

#### At present

- Ms Office-based indicators:
  - Spreadsheets
  - Basic database
- REMIT indicators
  - Requires programming queries
  - More severe security aspects

#### **Expected evolution**

- More refined and robust database
- Statistical packages



3. Results a) Key Results and Conclusions Drawn



We shall present slides that will be presented at the ACER MMR 2015 wholesale markets workshop celebrated the 21<sup>st</sup> of September in Ljubljana



## Thank you for your kind attention



www.acer.europa.eu