

Monthly oil statistics reporting by Contracting Parties

Cristina Martello and Krzysztof Piela

E.5 (Energy)

EUROSTAT

15th Oil Forum – 10 & 11 October 2023

The MOS OIL questionnaire



MOS OIL – Legal Bases

Energy Statistics Regulation

Regulation (EC) No 1099/2008 on energy statistics + amendments in 2010, 2013, 2014, 2017, 2019 and 2022/132

ANNEX C: MONTHLY ENERGY STATISTICS Chapter 3 "OIL AND PETROLEUM PRODUCTS" listing: Applicable energy products, list of aggregates, stocks, units of measure and deadline for transmission of data

Latest consolidated version: https://eur-lex.europa.eu/legal-content/EN/TXT/?uri=CELEX%3A02008R1099-20220220



MOS OIL – Legal Bases

Emergency Oil Stocks Directive

Council Directive 2009/119/EC of 14 September 2009, imposing an obligation on Member States to maintain minimum stocks of crude oil and/or petroleum products

+ amendment in 2018: **Commission Implementing Directive (EU) 2018/1581** which modified Article 3: Emergency stocks — Calculating stockholding obligations

Latest consolidated version:

https://eur-lex.europa.eu/legal-content/EN/TXT/?uri=CELEX:02009L0119-20200101



MOS OIL – Products and flows

Products and main flows - Regulation (EC) No 1099/2008 (Tab 1 to Tab 5)

Production of primary products, refinery intake and output of secondary products, flows to and from Petrochemical industry, imports and exports, international marine bunkers use, stocks in national territory, inland deliveries

 Emergency and commercial stocks - Council Directive 2009/119/EC (Tab 5b to Tab 9)

In national territory, own emergency, held for others or by others, to be imported or exported, stocks by location, commercial stocks

Products: Crude oil, NGLs, feedstocks, and several petroleum products.
 Also blended biofuels and H2.

IMPORTANT: MOS oil data collection is fundamental for meeting the reporting obligations described in both the Energy Statistics Regulation and the Oil Stocks Directive.

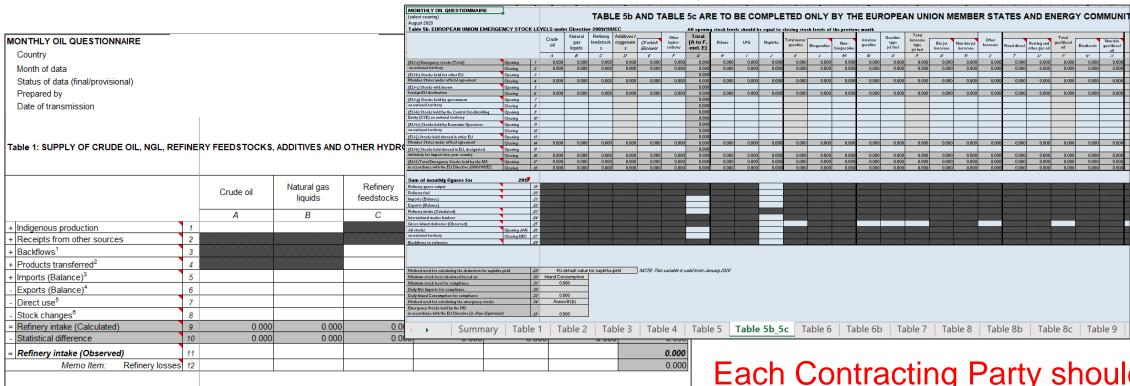


Table 5b 5c Table 6 Table 6b Table 7 Table 8

MOS oil - Current Version: 2020.1

Summary Table 1 Table 2 Table 3 Table 4 Table 5

Each Contracting Party should fully understand the reporting methodologies and report the data.

European Commission

MOS Oil – Submitting data

- Deadlines for reporting: <u>55 days</u> after the end of the reporting month
- Reporting obligations for EnC CPs
 - Mos data: Obligation started with ref month Jan 2014* (*Georgia 2017)
 - -> Some EnC currently mostly reporting some data Tab 1 5
 - Emergency oil stocks: Obligation started with ref month Jan 2023
 - -> Stock built and reporting



COIR - Crude Oil Imports Register



COIR - Legal Basis

Energy Statistics Regulation

Regulation (EC) No 1099/2008

+ amendments (Amendment 2146/2019, came into force on 1/1/2020)

ANNEX D: SHORT TERM MONTHLY STATISTICS

PARAGRAPH 2: CRUDE OIL IMPORTS AND SUPPLY



COIR - Submission

- Deadlines for reporting: <u>one calendar month</u> after the end of the reporting month.
- Reporting obligations for EnC CPs: <u>From Ref month</u>
 January 2023

Instructions can be found here:

https://ec.europa.eu/eurostat/documents/38154/42198/reporting_instructions_crude_oil.pdf/4463ea3c -4466-1f3e-66d4-0a35635b7644



COIR - Questionnaire

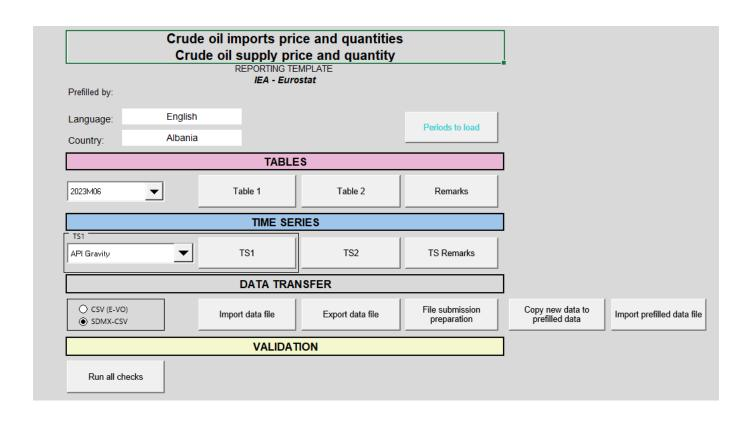
- The COIR questionnaire to report on a monthly basis:
 - For each crude oil type imported:
 - ✓ its API gravity (average)
 - ✓ its sulphur content (average)
 - ✓ its quantity in barrels
 - ✓ its total price in USD per barrel
 - ✓ the number of companies reporting imports of this particular type
 - >The total number of companies reporting imports of crude oil
 - ➤ The total imports
 - ➤ Total production volume and weight
 - >The corresponding average prices

Confidentiality issues



COIR – Questionnaire – new template and content

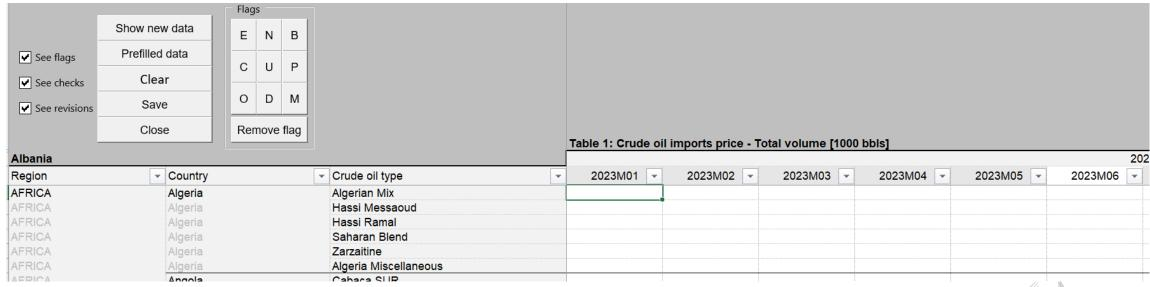
- Questionnaire has been updated together with IEA
- New questionnaire is joined with IEA
- Big changes to crude oil origins
- New questionnaire format





COIR – Questionnaire – new template and content

- > Time series
- > SDMX-csv output
- ➤ Table 2 import is calculated from Table 1
- Easier to use flags



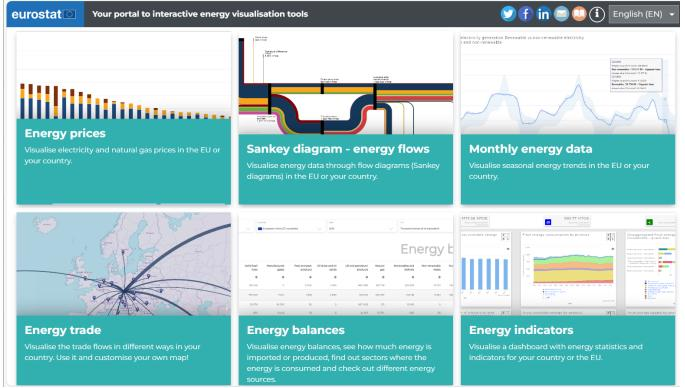


Data use



Dissemination, use and visualization

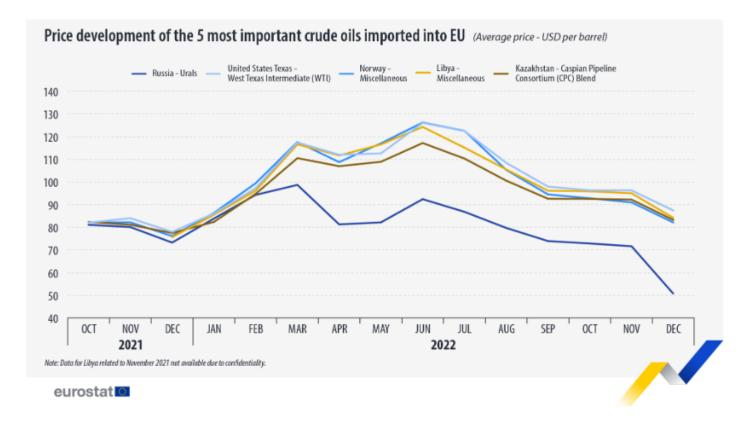
- Data are regularly published in our website.
 - The complete database is available here: <u>http://ec.europa.eu/eurostat/data/database</u>
- Visualization: Monthly data interactive visualization: <u>link</u>





Dissemination, use and visualization

- Eurostat articles and news items: News articles and Statistics Explained articles
- https://ec.europa.eu/eurostat/web/energy/publications





Thank you

ESTAT-ENERGY-MONTHLY@ec.europa.eu ESTAT-ENERGY-ANNUAL@ec.europa.eu ESTAT-ENERGY@ec.europa.eu

